# ICPE Speaker tasks: Upload Photo and Speaker Biography

# **STEP 1 - LOG INTO MyISPE**

Log into your MyISPE profile with your username and password

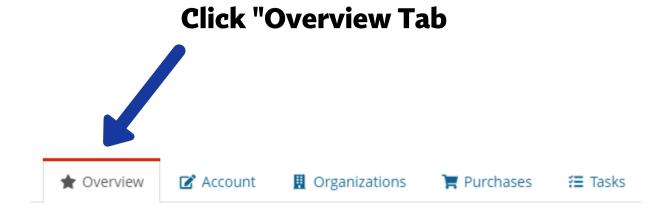
ISPE Exchange	Contact Us	Join	Renew	MyISPE
ISPE Exchang	ge y	Search		Q

#### **STEP 2 - ACCESS PROFILE**


Access your profile by clicking on ISPE Profile



## **STEP 3 - UPLOAD YOUR PHOTO**




# Click on "Add image" to upload a photo



Notes: Max upload is 5MB, Allowed file extension: jpg, jpe, jpeg, png,gifm or bmp MUST add a description of the photo

#### STEP 4 - UPLOAD SPEAKER BIOGRAPHY

### **Click on the Account tab**



# Add speaker biography located at the bottom of the page



Note: 250 words/2000 character max

ENTER A BRIEF SPEAKER BIOGRAPHY FOR USE AT ISPE MEETINGS (250 words/2000 characters max)

Speaker Biography:

**Click Save**